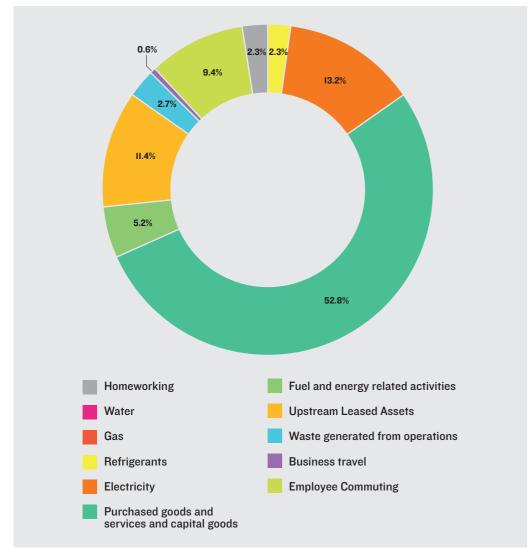
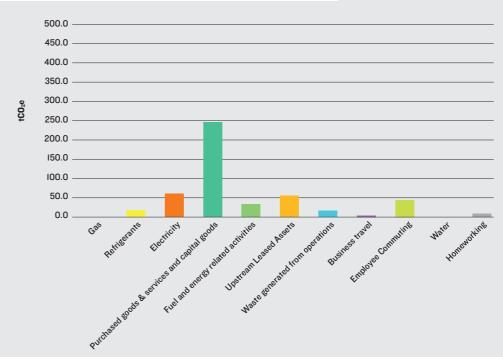
Appendix 2:

Lichfields' 2021 carbon footprint

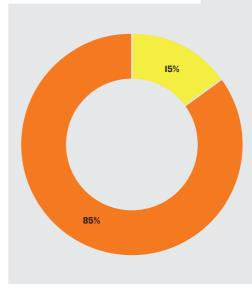


GHG Protocol Scope	GHG emissions tCO2e	%
·	II	2.3%
Scope I		
Gas	0.0	0.0%
Refrigerants	10.7	2.3%
Scope 2	61	13.18%
Electricity	61.2	13.18%
Scope 3	393	84.52%
Purchased goods & services and capital goods	245.5	52.84%
Fuel and energy related activities	24.3	5.23%
Upstream leased assets	52.8	II.35
Waste generated from operations	12.5	2.68%
Business travel	2.8	0.6%
Employee Commuting	43.5	9.36%
Water	0.8	0.17%
Homeworking	10.6	2.28%
Total	465	100%

Breakdown of the value chain emissions by GHG protocol scope and category



Scope 1 & 2 breakdown



Scope 3 breakdown

